

Project Name	Prepared By		
Project #	Rack Model		
Location	Quantity (Racks)		
Wholesaler			
	Gas Type	NG	☐ LP
Contractor			
Date	CA Version	Yes	□ No
Notes / Comments			

# NCC199CDV (GQ-C3260WZ-FF US)

# Commercial Condensing Water Heater

Specification Sheet



#### Accessories

	Universal Concentric Vent Kit (#PVC-UCVK)
	Low Profile Termination Kit (#PVC-LPT)
	PVC Concentric Termination (#PVC-CT)
	3" Horizontal Hood Termination (#PVT-HL)
	SV Conversion (#SV-CK-2-1)
	Birdscreen (#VT-PVCS)
	Outdoor Vent Cap (#VC-6-1)
	Isolator Valves (#IK-WV-200)
	Pipe Cover (#PC-10S)
	Commercial Wireless Monitor (#NWCC-ADAPTER)
	Quick Connect Cord (#QC-2)
	System Controller: 6-Unit (#SC-401-6M)
	System Controller: 12-unit (#SCU-401-12M)
	System Controller: 24-unit (#SC-401-24M)
П	Neutralizer for 1-unit (#NC-1S)

Neutralizer for up to 16 unit (#NT-20A)

#### Standard Input

18,000-199,900 BTUh / 0.5 - 11.1gpm (NCC199CDV)

#### **Uniform Energy Factor (UEF)**

0.96 (NG) / 0.96 (LP)

#### Compact Design -

ANSI Z21.10.3/CSA 4.3 certified design that can be wall-mounted indoors or installed outdoors using the optional Vent Cap

#### **Heat Exchanger -**

Manufactured with high quality stainless steel

#### **Venting Options -**

Available in Direct Vent model that can use either 2" or 3" Schedule 40 PVC/CPVC or installed outdoors with Vent Cap.

#### Common Vent Compatible -

Vent up to 6 units on a single venting system with integrated backflow preventer.

#### **Direct Electronic Ignition**

#### Wifi Capable

#### Compatible with 1/2" gas pipe -

See installation manual

#### Multi-System Capability -

Units can be linked together by using either the optional 2-unit Quick Connect or multiunit System Controller for up to 24 units

#### Fully Modulating -

BTU input range from 18,000 to 4.8 million BTUh (with 24 unit System) with stable combustion provided by gas venturi and pre-mix burner. Each individual unit 11:1 Turndown Ratio

#### **Temperature Controls -**

Includes remote thermostat that can precisely adjust the output temperature from 100°F to 185°F

#### Safety Devices -

Flame Sensor, Overheat Prevention Device, Lightning Protection Device, Freeze Protection. Condensate Overfill

#### 10 Year\* Limited Heat Exchanger Warranty for Commecial Use

#### 5 Year Limited Parts Warranty & 1 Year Reasonable Labor

#### Approvals -

**Drinking Water Act** 

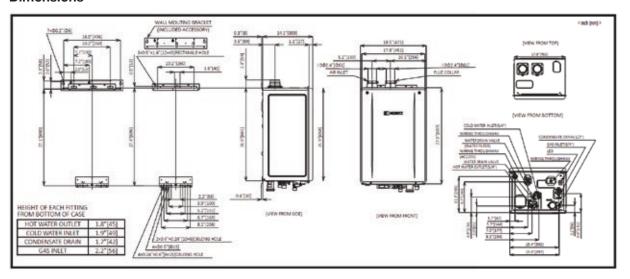
CSA, UPC\*\*, NSF, Low NOx Approved By SCAQMD (Rule 1146.2)



<sup>\*</sup> Refer to the Noritz Limited Warranty for complete coverage details at Noritz.com

\*\* This product complies with California AB 1953 Low Lead Law and section 1417(d) of the Safe

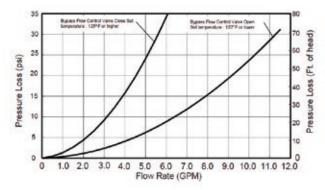
#### **Dimensions**



#### Flow Rate

Temperature Rise (°F)	30	40	45	50	60	70	80	90	100	110	120	130	140
NCC199CDV (GPM)	11.1	9.7	8.7	7.8	6.5	5.5	4.8	4.3	3.9	3.5	3.2	3.0	2.8

#### **Pressure Drop**



#### **Specifications**

Model Name		NCC199CDV (GQ-C3260WZ-FF US)				
Weight		70 pounds				
Operating Pres	ssure	15 - 150 psi				
Gas Supply Pro	essure	NG: 3.5" - 10.5" LP: 8.0" - 14.0"				
Water Holding	Capacity	0.80 Gallon (3.2L)				
Water Inlet		3/4" NPT				
Connection	Hot Water Outlet	3/4" NPT				
Sizes	Gas Inlet	3/4" NPT				
	Condensate Drain	1/2" NPT				
D	Supply	120VAC (60Hz), less than 4 amperes				
Power	Consumption	NG : 96W LP: 80W Freeze Protection: 114W				
Freeze Protect	ion	Outdoor: -4°F / Indoor: -30°F				
Temperature	°F Mode	100-150°F ( In 5 °F in tervals), 160°F , 170°F, 185°F (14 Options)				
Settings	°C mode	37-48°C (In 1°C intervals), 50-85°C (In 5°C intervals) (20 Options)				
Meteriale	Front Cover	Hot-dipped zinc-aluminum-magnesium-alloy-coated steel w/ polyester coating				
Materials	Casing	Zincified Steel Plate / Polyester Coating				



# CR60-CA Commercial Rack System

The Noritz Commercial Water Heating System (CR60-CA) is a pre-fabricated racking solution that can be used in flat rooftop, mechanical room, or outdoor applications. For the wall mounted configurations, Commercial Water Heating Systems are available in 2 or 3 Noritz tankless water heater configurations. The floor standing Commercial Water Heating Systems are available with 4, 5 or 6 unit Noritz tankless water heater configurations. For outdoor installation, vent caps (VC-6-1) must be ordered for each individual unit.

The CR60-CA provides a time and labor saving solution when installing multiple Noritz tankless water heaters.

# Features And Benefits

- · Indoor or outdoor compatible
- Manufactured with highly corrosion-resistant aluminum that can withstand extreme environments
- Cold and hot water lines as well as gas line are 2".
   Connect multiple racks together for easy scalability
- System controller (SC-401-6M) included and installed for controlling 6 units
- Remote controller display panel included for adjusting temperatures and monitoring system operation
- Condensate manifold included for easy connection and disposal.
- Service isolation valves with 150 PSI pressure relief installed on each unit for easy maintenance.
- Hoist rings provided for easy lifting (floor standing models only)
- Optional floor support (wall hanging models only) included for easy wall installation
- Common vent capable up to 6 units on a single exhaust system without the need for any additional accessories
- Integrated gas sediment traps on each unit
- Fuel gas manifold factory pressure tested at normal (0.5 psi) and high pressure (60 psi)
- Secondary gas shut-off to facilitate gas sediment trap servicing and field pressure testing

Commercial Rack System

Commercial Water Heating System											
Model Number	Rack Type	Configuration	Illustration								
CR60-FS-4-NG-CA	4 Unit DV Floor Standing, NG	3 4									
CR60-FS-4-LP-CA	4 Unit DV Floor Standing, LP	2 1									



Specifications

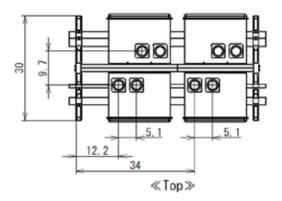
BTU and Flow Rates for NCC199CDV (GQ-C3260WZ-FF-US)								
Number of Tankless Water Heaters 4								
Max. Hot Water Capacity @ 30°F Rise (GPM)	44.4							
Max. Hot Water Capacity @ 70° Rise (GPM)	22.4							
Minimum (BTUh)	18,000							
Maximum (BTUh)	799,600							

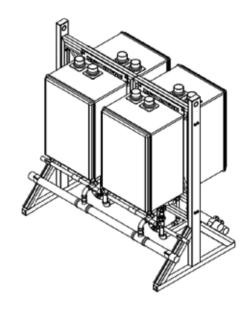
Model and Rack Specific	ations
Model Number	CR60-FS-4-CA
Tankless Water Heater Model	NCC199CDV
Frame Dimensions (in.)	52.25" (L) x 30" (D) x 56.75" (H)
Weight - Fully Assembled (lbs.)	444
Shipping Weight - Fully Assembled (lbs.)	904
Frame Material	Aluminum
Frame Color	Aluminum
Water & Gas Pipe Conne	ctions
Hot Water Manifold Pipe Material	Copper
Cold Water Manifold Pipe Material	Copper
Gas Manifold Pipe Material	Black Iron
Condensate Drain Manifold Pipe Material	Schedule 40 PVC
Hot Water Manifold Pipe Diameter (in.)	2"
Cold Water Manifold Pipe Diameter (in.)	2"
Gas Manifold Pipe Diameter (in.)	2"
Condensate Drain Manifold Pipe Diameter (in.)	3/4"
Electrical Requiremen	nts
Voltage	120VAC (60hz)
Maximum Current (Amps)	16

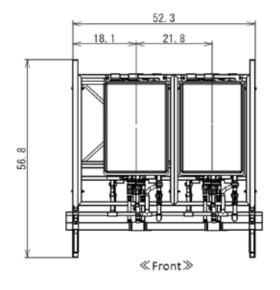
	Tankless With Storage Hot Water Supply Capacity												
				Recovery		Re	Recovery (GPH) @ Temperature Rise (Deg F)						
Model	Qty Heaters	Max Input (BTU / HR)	Circul	ator Size	UEF/TE	60°	70°	80°	90°	100°			
			GPM	Pressure Head (Ft.)		60-	70-	80-	90"	100-			
CR60-WH-2-NG-CA		000 000	10		200/ / 200/	70.4	070	500	500	470			
CR60-WH-2-LP-CA	2	399,800	12	21	96% / 98%	784	672	588	522	470			
CR60-WH-3-NG-CA													
CR60-WH-3-LP-CA	3	599,700	18	21	96% / 98%	1,175	1,007	882	784	705			
CR60-FS-3-NG-CA	_												
CR60-FS-3-LP-CA	3	599,700	18	21	96% / 98%	1,175	1,007	882	784	705			
CR60-FS-4-NG-CA		700 000			2007 / 2007	4.507	1.040	4.475	1.045	0.40			
CR60-FS-4-LP-CA	4	799,600	24	21	96% / 98%	1,567	1,343	1,175	1,045	940			
CR60-FS-5-NG-CA	_												
CR60-FS-5-LP-CA	5	999,500	30	21	96% / 98%	1,959	1,679	1,469	1,306	1,175			
CR60-FS-6-NG-CA		1 100 100			2007 / 2007	0.054	0.045	4.700	4.507				
CR60-FS-6-LP-CA	6	1,199,400	36	21	96% / 98%	2,351	2,015	1,763	1,567	1,410			

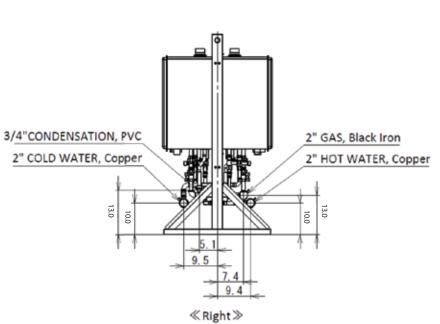
	Tankless Without Storage Hot Water Supply Capacity												
Model	Qty	Max Input	UEF/TE	Recovery (GPM) @ Temperature Rise (Deg F)									
Woder	Heaters	(BTU/Hr)	OLI / IL	60°	70°	80°	90°	100°					
CR60-WH-2-NG-CA	2	399.800	96% / 98%	13.1	11.2	0.0	8.7	7.0					
CR60-WH-2-LP-CA	2	399,800	96% / 98%	13.1	11.2	9.8		7.8					
CR60-WH-3-NG-CA		500 700	000/ /000/	40.0	10.0	44.7	40.4	44.0					
CR60-WH-3-LP-CA	3	599,700	96% / 98%	19.6	16.8	14.7	13.1	11.8					
CR60-FS-3-NG-CA		500 700	96% / 98%	19.6	16.8	14.7	13.1	44.0					
CR60-FS-3-LP-CA	3	599,700	90707 9070	19.0	10.6	14.7	13.1	11.8					
CR60-FS-4-NG-CA	,	700 000	000/ /000/	00.4	00.4	40.0	47.4	45.7					
CR60-FS-4-LP-CA	4	799,600	96% / 98%	26.1	22.4	19.6	17.4	15.7					
CR60-FS-5-NG-CA	_	000 500	000/ /000/	00.7	00	04.5	04.0	40.0					
CR60-FS-5-LP-CA	5	999,500	96% / 98%	32.7	28	24.5	21.8	19.6					
CR60-FS-6-NG-CA		1 100 100	000/ /000/	00.0	00.0	00.4	00.4	00.5					
CR60-FS-6-LP-CA	6	1,199,400	96% / 98%	39.2	33.6	29.4	26.1	23.5					

Dimensions





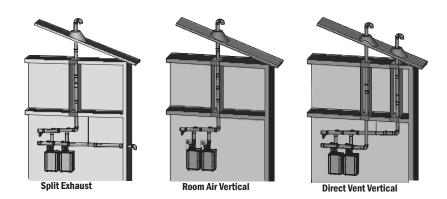


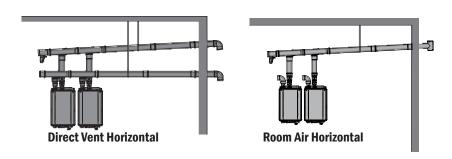


# **Common Venting**

#### **Ultimate Flexibility For Vent Configuration**

Figuring out where to safely and efficiently route the exhaust system is one of the biggest hurdles for any HVAC system designer. Noritz Common Venting offers designers the most flexibility to decide how to safely and efficiently route the vent. For room air installations, the combustion air can be drawn from the room environment, further reducing the installation complexity, by requiring only a single penetration for the exhaust.





**Table 1: Vent Diameter and Maximum Equivalent Vent Length** 

Model				Vent Diar	neter (in.) a	and Maximu	ım Equivale	ent Vent Le	ngth (feet)	
	Configuration	Number Of Units	PVC	or CPVC S	Schedule 40	) Pipe		PP	Vent	
		Offics	3"	4"	6"	8"	3"	4"	6"	8"
	Both Direct Vent (DV) and Non-Direct Vent (SV)	2	18°	95 <sup>-</sup>	2	200	18°	110°	2	200
		3	N/A	39.	155°	200	N/A		155°	200
NCC199CDV (GQ-C3260WZ-FF US)		4	N/A	N/A	90˚	200	N/A	N/A	90°	200
(44 3323112 11 33)		5	N/A	N/A	50 <sup>-</sup>	150 <sup>-</sup>	N/A	N/A	50°	150°
		6	N/A	N/A	35°	130°	N/A	N/A	35°	130°

'The BTU/h input of the unit will be reduced by up to 9%

Note: The sizing method shown in Table 1 is provided for the convenience of the installer. Maximum acceptable vent system static pressure drop is 0.6" W.C.

Table 2: Equivalent Length of Each Elbow

	Equivalent Length of Each Elbow (feet)						
Diameter of Elbow	3" 4" 6" 8"						
Length	5	12	18	20			

COMMON VENTING SIN NORITZ

# **Multi-Unit System Controller**

- Each CR60 includes a pre-installed system controller (SC-401-6M).
- Each CR60 includes a pre-wired remote controller (RC-9018). Remote can be extended up to 300'
- User selectable temperature from 100-185°F





# **Basic Operation**

The SC-401-6M system controller is used to combine 1-6 Noritz commercial heaters into a single "multi-unit system". The system controller stages units on and off based on hot water demand and rotates their operation to ensure even usage. It also has two additional modes which optimize the system for operation with a recirculation line or storage tank.

## **Unit Staging**

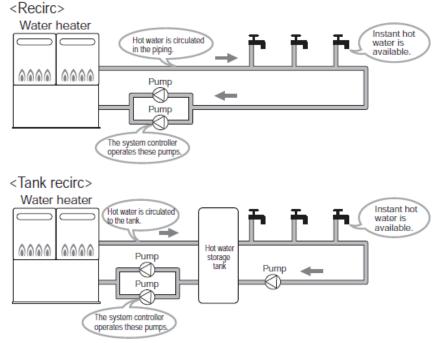
Staging allows the multi-unit system to track hot water demand from the minimum flow rate of a single unit up to the maximum output of several units. When the primary firing heater reaches approximately 50% of its maximum output, the system controller activates the next unit in the system. When both these units reach approximately 50% of their maximum output, a third unit is activated and so on. The SC-401-6M may also be configured to activate two heaters during primary firing to allow for rapid initial hot water demand.

#### **Unit Rotation**

The SC-401-6M system controller rotates operation of the primary firing heater every 8 hours of combustion time or up to 24 hours of plug-in time. This helps to ensure even usage of all units.

Unit 1	Unit 2	Unit 3	Unit 4	Unit 5	Unit 6
1st	2nd	3rd	4th	5th	6th
					<ul> <li>Rotation</li> </ul>
6th	1st	2nd	3rd	4th	5th
					<ul> <li>Rotation</li> </ul>
5th	6th	1st	2nd	3rd	4th
			-		<ul> <li>Rotation</li> </ul>
4th	5th	6th	1st	2nd	3rd

The SC-401-6M allows the user to select two additional system types: "Recirc" and "Tank Recirc". These settings optimize performance with recirculation and storage tank systems, and allow the system controller to operate one or two pumps.





**Included Accessories** Isolator Valve Kit Lead Free 3/4" threaded iso valve kit with male 500K Btuh Pressure Relief Valve SC-# System Controller SC-401-6M System controller for up to 6 units for the NCC199, NCC300 & NC380 series. **Optional Accessories** Condensate Neutralizer Kit (External) NT20A1 Commercial condensate neutralizer kit for NC199, NCC199CDV, and NCC300 series SC-# System Controller SCU-401-12M-WIFI System controller bundle w/ NWCC adapter and System controller for NCC199CDV and NCC300 (12 units) SCU-401-24M-WIFI System controller bundle w/ NWCC Adapter and System Controller for NCC199CDV (24 units) VC-6-1 Outdoor Vent Cap VC-6-1 Outdoor vent cap for EZ, NRCR, and CDV models. SV-CK-2-1 DV to SV Conversion Kit SV-CK-2-1 2" PVC (EZ / CDV) PVC-#CT PVC Concentric Horizontal Termination Kit PVC-2CT 2" PVC Concentric Termination PVC-3CT 3" PVC Concentric Termination PRC-1 Plastic Rain Cap PRC-1

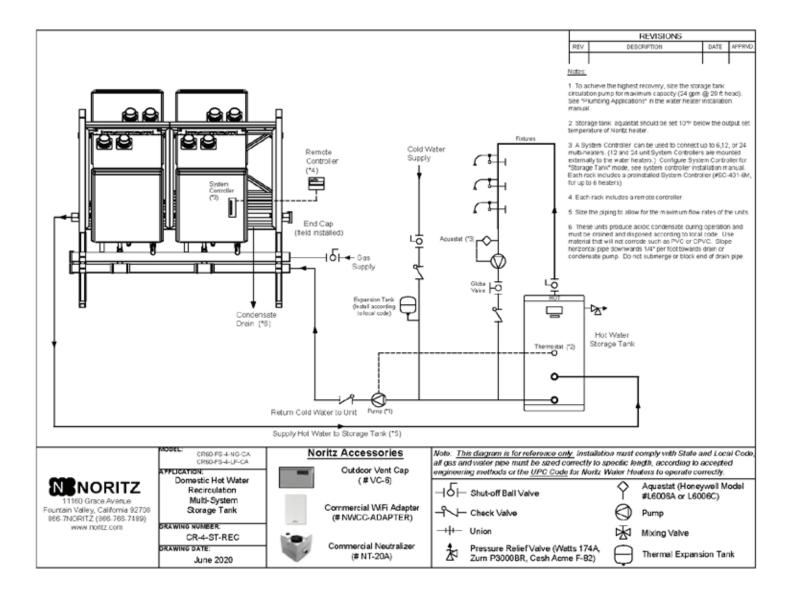
2" (EZ98, EZ111, NCC199CDV)

NRCB, & NCC199CDV)

3" (For NRC111, NCC199, NRC98, NRC71, NRC66,

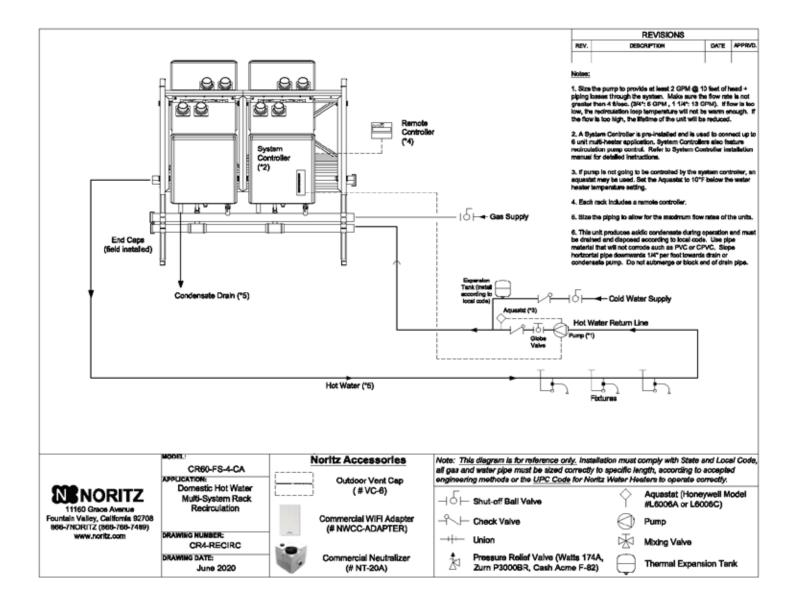
4" (For NRC111, NCC199, NRC98, NCC300)

ACCESSORIES CONTROL OF THE PROPERTY OF THE PRO



CR60-FS-4-CA PLUMBING DIAGRAMS

Plumbing Diagrams - No Storage Recirculation



CR60-FS-4-CA PLUMBING DIAGRAMS



## **Commercial Consultation**

Schedule a call with one of our commercial experts

Have a question on specs, sizing, or how you can build Noritz into your next project? Talk to our commercial experts directly at Commercial@Noritz.com

# **Technical Support**

Noritz America provides two customer-service initiatives:

- A Technical Support Website
- An In-House Call Center with the goal of delivering information more quickly and efficiently to customers, whether their preferred method is the telephone or online.

To speak to one of our Tech Support Professionals:

866-766-7489 (Press 1)

Visit our Technical Support Site at:

Support.Noritz.com



11160 Grace Avenue Fountain Valley, CA 92708

#### Phone:

1-866-766-7489

#### **Tech Support Hours:**

Monday - Friday 5am - 6pm PST Sat-Sun

7am - 4pm PST

Fax:

(714) 241-1514

Affiliations









