

Project Name	Prepared By		
Project #	Rack Model		
Location	Quantity (Racks)		
	(nacks)		
Wholesaler			
	Gas Type	NG	☐ LP
Contractor			
D. L.			
Date			
Notes / Comments			
Comments			

NCC199CDV (GQ-C3260WZ-FF US)

Commercial Condensing Water Heater

Specification Sheet



Accessories

Universal Concentric Vent Kit (#PVC-UCVK)
Low Profile Termination Kit (#PVC-LPT)
PVC Concentric Termination (#PVC-CT)
3" Horizontal Hood Termination (#PVT-HL)
SV Conversion (#SV-CK-2-1)
Birdscreen (#VT-PVCS)
Outdoor Vent Cap (#VC-6-1)
Isolator Valves (#IK-WV-200)
Pipe Cover (#PC-10S)
Commercial Wireless Monitor (#NWCC-ADAPTER)
Quick Connect Cord (#QC-2)
System Controller: 6-Unit (#SC-401-6M)
System Controller: 12-unit (#SCU-401-12M)
System Controller: 24-unit (#SC-401-24M)

Neutralizer for 1-unit (#NC-1S)

Neutralizer for up to 16 unit (#NT-20A)

Standard Input

18,000-199,900 BTUh / 0.5 - 11.1gpm (NCC199CDV)

Uniform Energy Factor (UEF)

0.96 (NG) / 0.96 (LP)

Compact Design -

ANSI Z21.10.3/CSA 4.3 certified design that can be wall-mounted indoors or installed outdoors using the optional Vent Cap

Heat Exchanger -

Manufactured with high quality stainless steel

Venting Options -

Available in Direct Vent model that can use either 2" or 3" Schedule 40 PVC/CPVC or installed outdoors with Vent Cap.

Common Vent Compatible -

Vent up to 6 units on a single venting system with integrated backflow preventer.

Direct Electronic Ignition

Wifi Capable

Compatible with 1/2" gas pipe -

See installation manual

Multi-System Capability -

Units can be linked together by using either the optional 2-unit Quick Connect or multiunit System Controller for up to 24 units

Fully Modulating -

BTU input range from 18,000 to 4.8 million BTUh (with 24 unit System) with stable combustion provided by gas venturi and pre-mix burner. Each individual unit 11:1 Turndown Ratio

Temperature Controls -

Includes remote thermostat that can precisely adjust the output temperature from 100°F to 185°F

Safety Devices -

Flame Sensor, Overheat Prevention Device, Lightning Protection Device, Freeze Protection. Condensate Overfill

10 Year* Limited Heat Exchanger Warranty for Commecial Use

5 Year Limited Parts Warranty & 1 Year Reasonable Labor

Approvals -

CSA, UPC**, NSF, Low NOx Approved By SCAQMD (Rule 1146.2)



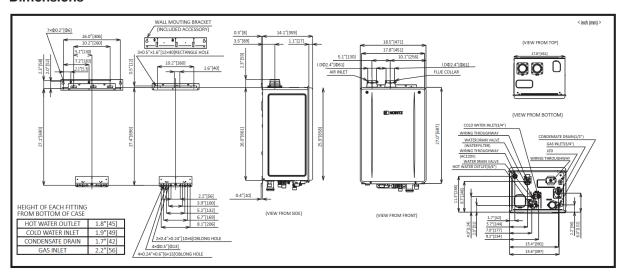






^{*} Refer to the Noritz Limited Warranty for complete coverage details at Noritz.com
** This product complies with California AB 1953 Low Lead Law and section 1417(d) of the Safe
Drinking Water Act

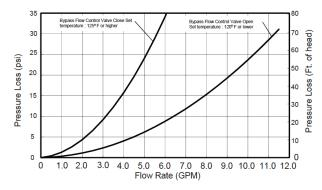
Dimensions



Flow Rate

Temperature Rise (°F)	30	40	45	50	60	70	80	90	100	110	120	130	140
NCC199CDV (GPM)	11.1	9.7	8.7	7.8	6.5	5.5	4.8	4.3	3.9	3.5	3.2	3.0	2.8

Pressure Drop



Specifications

Model Name		NCC199CDV (GQ-C3260WZ-FF US)				
Weight		70 pounds				
Operating Pres	sure	15 - 150 psi				
Gas Supply Pre	essure	NG: 3.5" - 10.5" LP: 8.0" - 14.0"				
Water Holding	Capacity	0.80 Gallon (3.2L)				
	Water Inlet	3/4" NPT				
Connection	Hot Water Outlet	3/4" NPT				
Sizes	Gas Inlet	3/4" NPT				
	Condensate Drain	1/2" NPT				
D	Supply	120VAC (60Hz), less than 4 amperes				
Power	Consumption	NG: 96W LP: 80W Freeze Protection: 114W				
Freeze Protect	ion	Outdoor: -4°F / Indoor: -30°F				
Temperature	°F Mode	100-150°F (In 5 °F in tervals), 160°F , 170°F, 185°F (14 Options)				
Settings	°C mode	37-48°C (In 1°C intervals), 50-85°C (In 5°C intervals) (20 Options)				
Matariala	Front Cover	Hot-dipped zinc-aluminum-magnesium-alloy-coated steel w/ polyester coating				
Materials	Casing	Zincified Steel Plate / Polyester Coating				



CR60 Commercial Rack System

The Noritz Commercial Water Heating System (CR60-CA) is a pre-fabricated racking solution that can be used in flat rooftop, mechanical room, or outdoor applications. For the wall mounted configurations, Commercial Water Heating Systems are available in 2 or 3 Noritz tankless water heater configurations. The floor standing Commercial Water Heating Systems are available with 4, 5 or 6 unit Noritz tankless water heater configurations. For outdoor installation, vent caps (VC-6-1) must be ordered for each individual unit.

The CR60-CA provides a time and labor saving solution when installing multiple Noritz tankless water heaters.

Features And Benefits

- Indoor or outdoor compatible
- Manufactured with highly corrosion-resistant aluminum that can withstand extreme environments
- Cold and hot water lines as well as gas line are 2". Connect multiple racks together for easy scalability
- System controller (SC-401-6M) included and installed for controlling 6 units
- Remote controller display panel included for adjusting temperatures and monitoring system operation
- Condensate manifold included for easy connection and disposal.
- Service isolation valves with 150 PSI pressure relief installed on each unit for easy maintenance.

- Hoist rings provided for easy lifting (floor standing models only)
- Optional floor support (wall hanging models only) included for easy wall installation
- Common vent capable up to 6 units on a single exhaust system without the need for any additional accessories
- Integrated gas sediment traps on each unit
- Fuel gas manifold factory pressure tested at normal (0.5 psi) and high pressure (60 psi)
- Secondary gas shut-off to facilitate gas sediment trap servicing and field pressure testing



Commercial Water Heating System										
Model Number	Rack Type	Configuration	Illustration							
CR60-FS-3-NG	3 Unit DV Floor Standing, NG	3								
CR60-FS-3-LP	3 Unit DV Floor Standing, LP	2 1	A STATE OF THE STA							



System Shown

CR60-FS-3



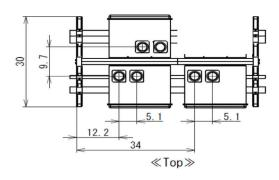
Specifications

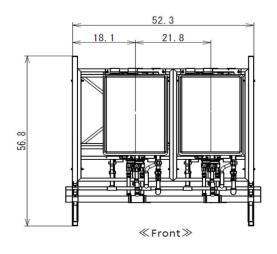
BTU and Flow Rates for NCC199CDV (GQ-C3260WZ-FF-US)									
Number of Tankless Water Heaters 3									
Max. Hot Water Capacity @ 30°F Rise (GPM)	33.3								
Max. Hot Water Capacity @ 70° Rise (GPM)	16.8								
Minimum (Btuh)	18,000								
Maximum (Btuh)	599,700								

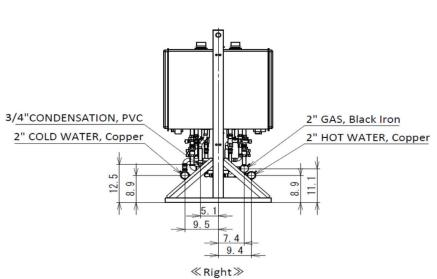
Model and Rack Specifications								
Model Number	CR60-FS-3							
Tankless Water Heater Model	NCC199CDV							
Frame Dimensions (in.)	52.25 (L) x 30.0 (D) x 56.75 (H)							
Weight - Fully Assembled (lbs.)	386							
Shipping Weight - Fully Assembled (lbs.)	616							
Frame Material	Aluminum							
Frame Color	Aluminum							
Water & Gas Pipe Connec	ctions							
Hot Water Manifold Pipe Material	Copper							
Cold Water Manifold Pipe Material	Copper							
Gas Manifold Pipe Material	Black Iron							
Condensate Drain Manifold Pipe Material	Schedule 40 PVC							
Hot Water Manifold Pipe Diameter (in.)	2"							
Cold Water Manifold Pipe Diameter (in.)	2"							
Gas Manifold Pipe Diameter (in.)	2"							
Condensate Drain Manifold Pipe Diameter (in.)	3/4"							
Electrical Requiremen	nts							
Voltage	120VAC (60hz)							
Maximum Current (Amps)	16							

	Tankless With Storage Hot Water Supply Capacity												
				Tank Recovery		Re	covery (GPH) @ Temperat	ure Rise (De	g F)			
Model	Qty Heaters	Max Input (BTU / HR)	Circul	ator Size	UEF/TE	000	700	000	000	1000			
			GPM	Pressure Head (Ft.)		60°	70°	80°	90°	100°			
CR60-WH-2-NG	_												
CR60-WH-2-LP	2	399,800	12	21	96% / 98%	784	672	588	522	470			
CR60-WH-3-NG													
CR60-WH-3-LP	3	599,700	18	21	96% / 98%	1,175	1,007	882	784	705			
CR60-FS-3-NG	_												
CR60-FS-3-LP	3	599,700	18	21	96% / 98%	1,175	1,007	882	784	705			
CR60-FS-4-NG													
CR60-FS-4-LP	4	799,600	24	21	96% / 98%	1,567	1,343	1,175	1,045	940			
CR60-FS-5-NG	_												
CR60-FS-5-LP	5	999,500	30	21	96% / 98%	1,959	1,679	1,469	1,306	1,175			
CR60-FS-6-NG	_												
CR60-FS-6-LP	6	1,199,400	36	21	96% / 98%	2,351	2,015	1,763	1,567	1,410			

	Tankless Without Storage Hot Water Supply Capacity												
Model	Qty	Max Input	UEF/TE	Recovery (GPM) @ Temperature Rise (Deg F)									
Wodel	Heaters	(BTU/Hr)	OLI / IL	60°	70°	80°	90°	100°					
CR60-WH-2-NG		000 000	000/ /000/	40.4	44.0	0.0		7.0					
CR60-WH-2-LP	2	399,800	96% / 98%	13.1	11.2	9.8	8.7	7.8					
CR60-WH-3-NG	_												
CR60-WH-3-LP	3	599,700	96% / 98%	19.6	16.8	14.7	13.1	11.8					
CR60-FS-3-NG													
CR60-FS-3-LP	3	599,700	96% / 98%	19.6	16.8	14.7	13.1	11.8					
CR60-FS-4-NG	,	700.000		00.4	00.4	40.0	47.4	45.7					
CR60-FS-4-LP	4	799,600	96% / 98%	26.1	22.4	19.6	17.4	15.7					
CR60-FS-5-NG	_	_	96% / 98%	00.7		24.5		40.0					
CR60-FS-5-LP	5	999,500		32.7	28	24.5	21.8	19.6					
CR60-FS-6-NG		1 100 100	000/ /000/	00.0	00.0	00.4	00.4	00.5					
CR60-FS-6-LP	6	1,199,400	96% / 98%	39.2	33.6	29.4	26.1	23.5					





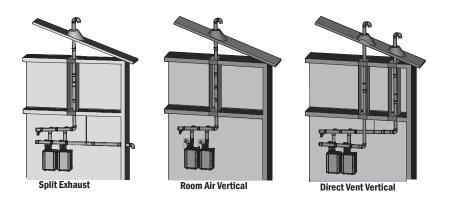


*All units are in inches

Common Venting

Ultimate Flexibility For Vent Configuration

Figuring out where to safely and efficiently route the exhaust system is one of the biggest hurdles for any HVAC system designer. Noritz Common Venting offers designers the most flexibility to decide how to safely and efficiently route the vent. For room air installations, the combustion air can be drawn from the room environment, further reducing the installation complexity, by requiring only a single penetration for the exhaust



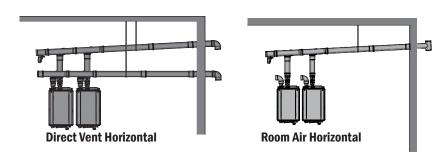


Table 1: Vent Diameter and Maximum Equivalent Vent Length

Model				Vent Diar	neter (in.) a	ınd Maximu	ım Equivale	ent Vent Le	ngth (feet)	
	Configuration	Number Of Units	PVC	or CPVC S	Schedule 40) Pipe	PP Vent			
		Offics	3"	4"	6"	8"	3"	4"	6"	8"
	Both Direct Vent (DV) and Non-Direct Vent (SV)	2	18°	95°	2	200	18°	110°	2	200
		3	N/A	39 ⁻	155°	200	N/A		155°	200
NCC199CDV (GQ-C3260WZ-FF US)		4	N/A	N/A	90,	200	N/A	N/A	90°	200
		5	N/A	N/A	50 ⁻	150°	N/A	N/A	50°	150°
		6	N/A	N/A	35 ⁻	130°	N/A	N/A	35 ⁻	130°

'The BTU/h input of the unit will be reduced by up to 9%

Note: The sizing method shown in Table 1 is provided for the convenience of the installer. Maximum acceptable vent system static pressure drop is 0.6" W.C.

Table 2: Equivalent Length of Each Elbow

	Equivalent Length of Each Elbow (feet)							
Diameter of Elbow	3" 4" 6" 8"							
Length	5	12	18	20				

COMMON VENTING SINCE STREET ST

Multi-Unit System Controller

- Each CR60 includes a pre-installed system controller (SC-401-6M).
- Each CR60 includes a pre-wired remote controller (RC-9018). Remote can be extended up to 300'
- User selectable temperature from 100-185°F





Basic Operation

The SC-401-6M system controller is used to combine 1-6 Noritz commercial heaters into a single "multi-unit system". The system controller stages units on and off based on hot water demand and rotates their operation to ensure even usage. It also has two additional modes which optimize the system for operation with a recirculation line or storage tank.

Unit Staging

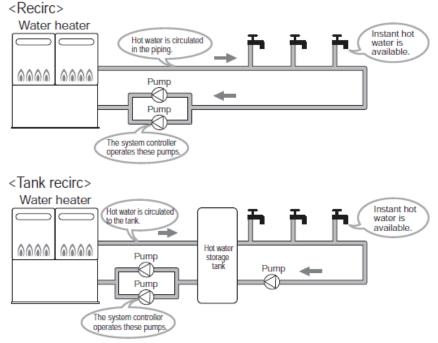
Staging allows the multi-unit system to track hot water demand from the minimum flow rate of a single unit up to the maximum output of several units. When the primary firing heater reaches approximately 50% of its maximum output, the system controller activates the next unit in the system. When both these units reach approximately 50% of their maximum output, a third unit is activated and so on. The SC-401-6M may also be configured to activate two heaters during primary firing to allow for rapid initial hot water demand.

Unit Rotation

The SC-401-6M system controller rotates operation of the primary firing heater every 8 hours of combustion time or up to 24 hours of plug-in time. This helps to ensure even usage of all units.

Unit 1	Unit 2	Unit 3	Unit 4	Unit 5	Unit 6
1st	2nd	3rd	4th	5th	6th
					 Rotation
6th	1st	2nd	3rd	4th	5th
					 Rotation
5th	6th	1st	2nd	3rd	4th
			-	_	 Rotation
4th	5th	6th	1st	2nd	3rd

The SC-401-6M allows the user to select two additional system types: "Recirc" and "Tank Recirc". These settings optimize performance with recirculation and storage tank systems, and allow the system controller to operate one or two pumps.



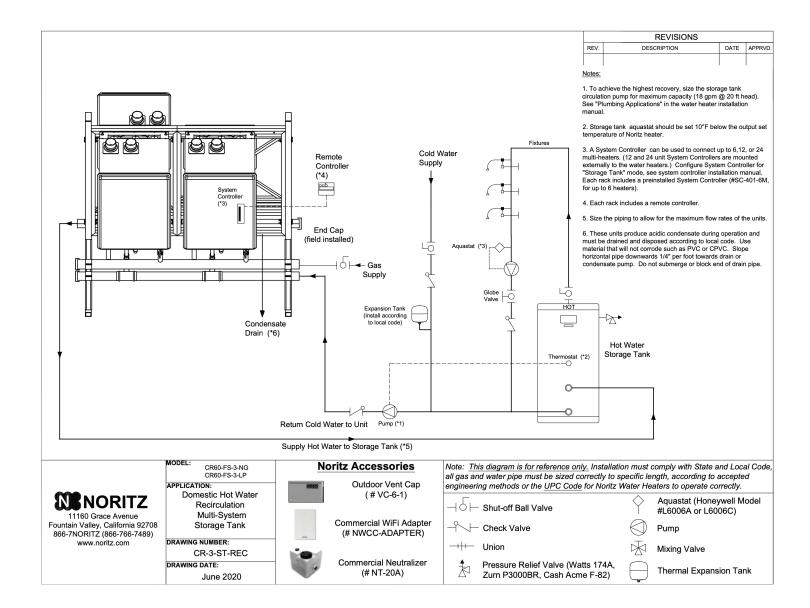
NORITZ'



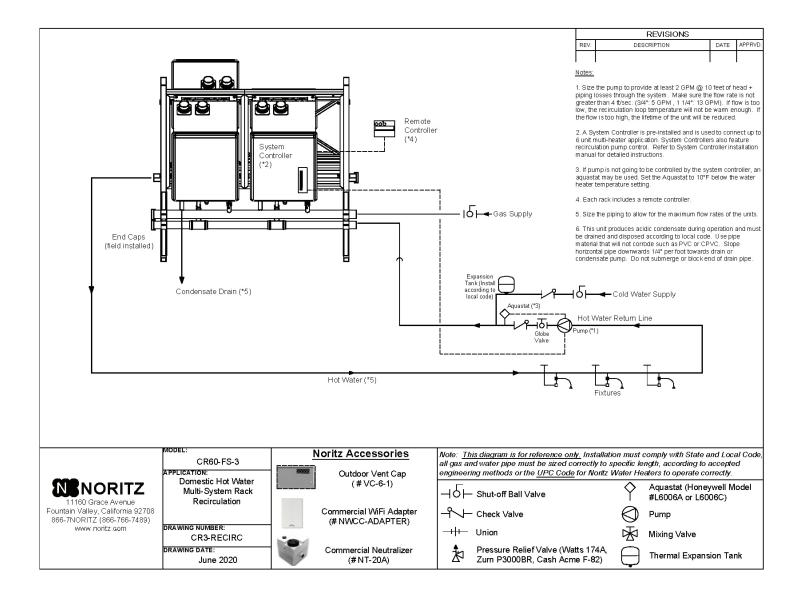
Included Accessories

Isolator Valve Kit
Lead Free 3/4" threaded iso valve kit with male 500K Btuh Pressure Relief Valve
SC-# System Controller SC-401-6M System controller for up to 6 units for the NCC199, NCC300 & NC380 series.
Optional Accessories
NT20A Condensate Neutralizer Kit (External)
NT20A¹ Commercial condensate neutralizer kit for NC199, NCC199CDV, and NCC300 series ¹NT20A for commercial only
SC-# System Controller SCU-401-12M-WIFI System controller bundle w/ NWCC adapter and System controller for NCC199CDV and NCC300 (12 units)
SCU-401-24M-WIFI System controller bundle w/ NWCC Adapter and System Controller for NCC199CDV (24 units)
VC-6-1 Outdoor Vent Cap
VC-6-1 Outdoor vent cap for EZ, NRCR, and CDV models.
SV-CK-2-1 DV to SV Conversion Kit
SV-CK-2-1 2" PVC (EZ / CDV)
PVC-#CT PVC Concentric Horizontal Termination Kit PVC-2CT 2" PVC Concentric Termination
PVC-3CT 3" PVC Concentric Termination
PRC-1 Plastic Rain Cap PRC-1 - 2" (EZ98, EZ111, NCC199CDV)
- 3" (For NRC111, NCC199, NRC98, NRC71, NRC66, NRCB, & NCC199CDV)
- 4" (For NRC111 NCC199 NRC98 NCC300)

ACCESSORIES SOME NORITZ'



CR60-FS-3 PLUMBING DIAGRAMS SINCE STREET STR



CR60-FS-3 PLUMBING DIAGRAMS STATE OF THE ST



Commercial Consultation

Schedule a call with one of our commercial experts

Have a question on specs, sizing, or how you can build Noritz into your next project? Talk to our commercial experts directly at Commercial@Noritz.com

Technical Support

Noritz America provides two customer-service initiatives:

- A Technical Support Website
- An In-House Call Center with the goal of delivering information more quickly and efficiently to customers, whether their preferred method is the telephone or online.

To speak to one of our Tech Support Professionals:

866-766-7489 (Press 1)

Visit our Technical Support Site at:

Support.Noritz.com



11160 Grace Avenue Fountain Valley, CA 92708

Phone:

1-866-766-7489

Tech Support Hours:

Monday - Friday 5am - 6pm PST Sat-Sun

7am - 4pm PST

Fax:

(714) 241-1514

Affiliations









